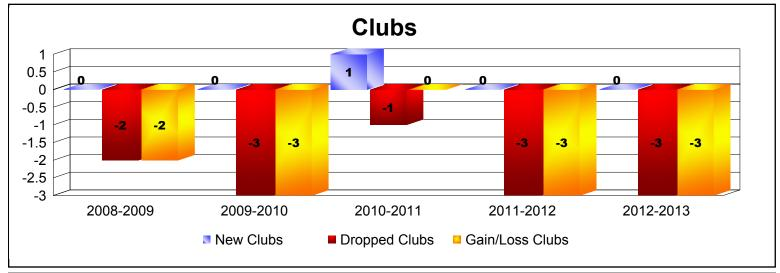
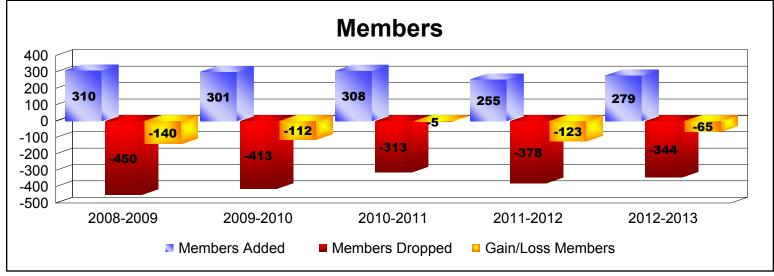
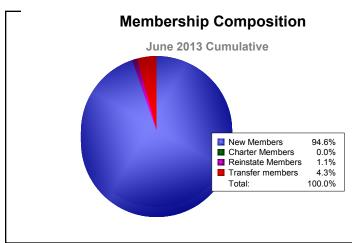
District 336 D

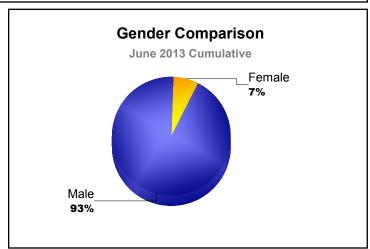
As of June 2013 Cumulative

Year	New Clubs	Dropped Clubs	Gain/ Loss Clubs	New Members	Charter Members	Reinstate Members	Transfer Members	Total Member Added	Total Members Dropped	Gain/ Loss Members
2008-2009	0	-2	-2	298	0	2	10	310	-450	-140
2009-2010	0	-3	-3	292	0	4	5	301	-413	-112
2010-2011	1	-1	0	270	37	0	1	308	-313	-5
2011-2012	0	-3	-3	247	0	1	7	255	-378	-123
2012-2013	0	-3	-3	264	0	3	12	279	-344	-65
Average	0	-2	-2	274	7	2	7	291	-380	-89









MBR0065 Page 1 of 1 9/12/2013 11:20:10AM